
EMPLOYEES' RETIREMENT SYSTEM

of the County of Milwaukee



2003 Annual Report of the Pension Board as of December 31, 2003

CITIZEN MEMBERS Walter J. Lanier, Chairman Linda Bedford

EMPLOYEE MEMBERS John G. Martin Guy Stuller Clifford Van Beek

EX-OFFICIO MEMBER Director of Human Resources Charles E. McDowell

SECRETARY/MANAGER, ERS Matthew M. Janes

901 North 9th Street, Room 210-C Milwaukee, Wisconsin 53233 Telephone: 278-4207



EMPLOYEES' RETIREMENT SYSTEM

Milwaukee County

PENSION BOARD Walter J. Lanier Chairman

John G. Martin Linda S. Bedford Gary E. Long Guy M. Stuller Clifford Van Beek

Charles E. McDowell Ex-officio

Matthew M. Janes Secretary/Manager-ERS

June 16, 2004

Retirement System Members:

We are pleased to present the 2003 Annual Report of your Pension Board. As can be seen, the Retirement System had a very good year as the stock market has finally turned around. Contributions and net investment income exceeded pension benefits and administrative expenses by nearly \$192 million. The Retirement System continues to be well funded with total assets at the end of the year are nearly \$1.5 billion.

The description of the Employees' Retirement System, included in this report, highlights major plan provisions. County ordinances, labor agreements, Pension Board rules and the Governmental Accounting Standards Board prevail over the contents of this report. If you have any questions, please call the Retirement System office at 278-4207.

Members considering retirement within the next few years are reminded to watch for announcements from the County for retirement information programs. Please call the Retirement Division at 278-4208 for further information regarding these programs. If you are interested in meeting with a retirement counselor to discuss retirement, please schedule an appointment by calling 278-5127.

Several options are available to members who retire or otherwise leave County service. Before terminating employment, you should become fully informed of the various opportunities so you can make the best choice for your situation.

Each year, Milwaukee County distributes benefit statements reflecting balances as of the end of the previous year. You should be aware that, in the event you ever worked for Milwaukee County on a parttime basis, the benefit statement that you received may slightly overstate your pension service credit total. If it is overstated, the pension service credit will be adjusted at the time of your retirement.

Remember to keep your beneficiary designations current by informing the Retirement System Office of any changes. Retired members should also notify the Retirement System Office in writing of any changes in residence or address so that your checks and year-end 1099R statements are properly mailed.

Sincerely,

The Pension Board

COURTHOUSE, ROOM 210-C • 901 NORTH 9TH STREET • MILWAUKEE, WI 53233 • (414) 278-4207

1935 R36



INDEPENDENT AUDITORS' REPORT ON FINANCIAL STATEMENTS

To the Members of the Pension Board of the Employees' Retirement System of the County of Milwaukee:

We have audited the accompanying statements of plan net assets of the Employees' Retirement System of the County of Milwaukee (the "Retirement System") as of December 31, 2003 and 2002, and the related statements of changes in plan net assets for the years then ended. These financial statements are the responsibility of the Retirement System's management. Our responsibility is to express an opinion on these financial statements based on our audit.

We conducted our audits in accordance with auditing standards generally accepted in the United States of America. Those standards require that we plan and perform the audit to obtain reasonable assurance about whether the financial statements are free of material misstatement. An audit includes examining, on a test basis, evidence supporting the amounts and disclosures in the financial statements. An audit also includes assessing the accounting principles used and significant estimates made by management, as well as evaluating the overall financial statement presentation. We believe that our audits provide a reasonable basis for our opinion.

In our opinion, the financial statements referred to above present fairly, in all material respects, the plan net assets of the Retirement System as of December 31, 2003 and 2002, and the changes in its plan net assets for the years then ended in conformity with accounting principles generally accepted in the United States of America.

The management's discussion and analysis on pages 3 and 4 and the schedules of funding progress, employee contributions, and notes to required supplementary information on pages 14 – 16 are not a required part of the basic financial statements but use supplementary information required by the accounting principles generally accepted in the United States of America. We have applied certain limited procedures to the 2003 and 2002 information which consisted principally of inquiries of management regarding the methods of measurement and presentation of the required supplementary information. However, we did not audit the information and express no opinion on it.

The ten-year historical trend and related information on pages 17 - 19 has not been subjected to the auditing procedures applied in the audit of the basic financial statements, and accordingly, we express no opinion on it.

TITZCHOW, FIRAUSE'S (OMPANY, LLP

Milwaukee, Wisconsin April 14, 2004

115 South 84th Street • Suite 400 • Milwaukee, WI 53214 • Tel 414.777.5500 • Fax 414.777.5555 • www.virchowkrause.com Virchow, Krause & Company, LLP

Certified Public Accountants & Consultants • An Independent Member of Baker Tilly International

Management's Discussion and Analysis (In Thousands of Dollars)

Management is pleased to provide this overview and analysis of the financial activities of the Employees' Retirement System of the County of Milwaukee (ERS or Retirement System) for the years ended December 31, 2003 and 2002.

FINANCIAL HIGHLIGHTS

- Plan net assets for ERS increased \$210,570 during the calendar year 2003 compared to a decrease of \$198,902 for the calendar year of 2002. The increase was primarily due to improved market conditions and an increase in contributions receivable from Milwaukee County.
- Receivables increased primarily due to an increase in the actuarially determined Annual Required Contribution and the issuance of \$18,600 in pension obligation bonds to pay the unamortized contribution variances for 2001, 2002 and 2003. The actuarially determined Annual Required Contribution increased from \$8,528 in 2002 to \$25,242 in 2003.
- For the year ended December 31, 2003, the rate of return on the investment assets was 25% compared to a negative 5.4% for the year ended December 31, 2002. Adverse market conditions were the primary cause for the negative rate of return in the prior year.
- There was a net investment gain of \$288,872 for the year ended December 31, 2003 versus a loss of \$82,332 for the year ended December 31, 2002.
- As of December 31, 2003 and 2002, the funding ratio (actuarial value of the assets divided by the actuarial accrued liability) for the plan was 84.7% and 93.8% respectively. The funding ratio listed above gives an indication of how well this objective has been met to date. The higher the funding ratio the better the plan is funded. The funding ratio has declined because of investment losses and revisions in the plan benefits.

The Board of Trustees of ERS has the responsibility for the overall performance of the Pension Fund. The Board's principal means to achieve this goal is by (a) determining an asset allocation policy which is expected to provide long-term rate of return sufficient to fund benefits while minimizing the risk of loss through diversification (b) selecting an appropriate number of investment managers to manage the assets within an asset class and monitoring the performance of such investment managers relative to specified benchmarks, and (c) implementing cost containment measures intended to reduce the investment fees and costs associated with investing the Fund's assets. The Board is the fiduciary of the Fund and is responsible for carrying out the investment functions solely in the interest of the members and benefit recipients.

OVERVIEW OF THE FINANCIAL STATEMENTS

The discussion and analysis is intended to serve as an introduction to the Retirement System's financial statements. The financial section is comprised of four components: (1) financial statements, (2) notes to the financial statements, (3) required supplementary information, and (4) other supplementary schedules.

Financial Statements. There are two financial statements presented for the plan. The Statement of Plan Net Assets as of December 31, 2003 and 2002 indicates the net assets available to pay future benefits and gives a snapshot of the financial assets available for pension benefits at a particular point in time. The Statement of Changes in Net Plan Assets for the year ended December 31, 2003 and 2002 provides a view of the additions and deductions to the plan for the years presented.

Notes to financial statements. The notes provide additional information that is essential for a full understanding of the data provided in the financial statements.

Management's Discussion and Analysis (In Thousands of Dollars)

Required supplementary information. The required supplementary information consists of a Schedule of Funding Progress and a Schedule of Employer Contributions and related notes concerning the funding status of the plan. These schedules provide historical trend information, which contributes to understanding the changes in the funded status of the plan over time.

Other supplementary schedules. The additional schedules (Ten-Year Historical Trend Information, Net Fund Assets, Actual County Contributions, Active Membership Statistics, Retirements and Survivors are presented for the purpose of additional analysis.

Retirement System's Net Assets	12/31/03	12/31/02	<u>% Change</u>
Assets	£14.043	437.00 5	(57,7%)
Cash and short-term investments	\$16,063	\$37,995 93.820	
Securities lending collateral	123,309		31.4%
Receivables	51,027	23,905	113.5%
Investments, at fair value	1,475,003	1,255,545	17.5%
Total Assets	\$1,665,402	\$1,411,265	18.0%
Liabilities Security lending obligations	123,309	93,820	31.4%
Other Liabilities	48,643	34,564	40.7%
Total Liabilities	171,952	128,384	33.9%
Net assets available for benefits	\$1,493,450	\$1,282,881	16.4%
Retirement System's Changes in Net Assets	2003	2002	% Change
Additions Employer Contributions	\$33,980	\$2,580	1217,1%
Member Contributions	\$33,980 705	\$2,380 437	61.3%
Investment Income (loss)		(82,332)	450.9%
Total Additions	288,872		
	323,557	(79,315)	507.9%
Deductions Benefit Payments	(111,110)	(118,078)	(5.9%)
Administrative expenses	(1.865)	(1,479)	26.1%
Withdrawals	(13)	(30)	(56.7%)
Total deductions	(112,988)	(119,587)	(5.5%)
Changes in net assets available for benefits	210,569	(198,902)	205,9%
New assets held in trust for pension benefits:		Constraint Station in 1974	
New assets held in trust for pension benefits: Beginning of year	1,282,881	1,481,783	(13.4%)

Regests for financial information:

ないでしていていていたので、ためであるというないのないであるというない

The financial report is designed to provide the Retirement Board, our membership, taxpayers, investment managers and creditors with a general overview of ERS finances and to demonstrate ERS's accountability for the funds under its stewardship. Please address any questions about this report or requests for additional financial information to:

4

Milwaukee County ERS 901 N. 9th Street Room 210-C Milwaukee, WI 53233

STATEMENTS OF PLAN NET ASSETS

	· · · · · · · · · · · · · · · · · · ·	
	December 31, 2003	December 31 2002
ASSETS:		2004
CASH AND CASH EQUIVALENTS	<u>\$ 16,063,243</u>	<u>\$ 37,995,385</u>
RECEIVABLES		· · · · · · · · · · · · · · · · · · ·
Receivable for foreign exchange contracts	4,044,188	5,547,736
Accrued interest and dividends		7,699,905
Due from sale of investments		7,383,937
County of Milwaukee		2,450,078
Miscellaneous receivables		823,220
TOTAL RECEIVABLES		23,904,876
INVESTMENTS AT FAIR VALUE		
Domestic common and preferred stocks		412,610,738
Corporate bonds		431,962,518
International common and preferred stocks		181,694,831
Federal agency and mortgage-backed certificates		97,605,688
International fixed income		54,277,131
US Government and state obligations	32,076,653	29,596,203
Real estate investment trusts	42,645,333	32,742,753
Venture capital	14,263,614	14,937,489
SBA loan-backed securities		117,423
TOTAL INVESTMENTS	<u>1,475,002,601</u>	1,255,544,774
Securities lending - collateral (See Note 5)	<u>123,308,997</u>	<u> </u>
TOTAL ASSETS	<u>1,665,402,073</u>	1,411,265,293
ABILITIES		
Securities lending - collateral (See Note 5)	123,308,997	93,820,258
Payable for foreign exchange contracts	4,101,806	5,367,716
Payable for securities purchased	41,171,049	26,429,806
Miscellaneous payables	2,580,474	2,092,575
Payable to OBRA Retirement Plan	789,388	674,132
TOTAL LIABILITIES	171,951,714	128,384,487
ET ASSETS HELD IN TRUST FOR PENSION BENEFITS	\$1,493,450,359	<u>\$1,282,880,806</u>
schedule of funding progress is presented on page 14)		
······································		

The accompanying notes are an integral part of these financial statements.

STATEMENTS OF CHANGES IN PLAN NET ASSETS

	Year Ended December 31, 2003	Year Ended December 3 2002
ADDITIONS:		
CONTRIBUTIONS		
County of Milwaukee	\$ 33,980,592	\$ 2,579,984
Plan participants	<u> </u>	436,682
	34,685,350	3,016,66
INVESTMENT INCOME (EXPENSE)		
Net appreciation (depreciation) in fair value of investments	244,387,710	(130,249,17
Interest and dividends	47,403,322	50,680,50
Security lending income	1,479,342	1,616,470
Other income	588,005	798,38
Total investment income	293,858,379	(77,153,811
Less: Securities lending rebates and fees	(1,189,283)	(1,355,150
Investment expense	(3,797,072)	(3,822,792
Net investment income (loss)	288,872,024	<u>(82,331,760</u>
	323,557,374	<u> (79,315,094</u>
DEDUCTIONS:		
Benefits paid to retirees and beneficiaries	(111,109,514)	(118,078,160
Administrative expenses	(1,865,308)	(1,478,886
Withdrawal of membership accounts	(12,999)	(30,230
TOTAL DEDUCTIONS	(112,987,821)	(119,587,276
IET CHANGE IN PLAN NET ASSETS:	210,569,553	(198,902,370
		이제 동안 문제에 가지 않았는데?
IET ASSETS HELD IN TRUST FOR PENSION BENEFITS: Beginning of year	1,282,880,806	<u>1,481,783,176</u>
IET ASSETS HELD IN TRUST FOR PENSION BENEFITS: Beginning of year End of year	<u>1,282,880,806</u> <u>\$1,493,450,359</u>	<u>1,481,783,176</u> \$1,282,880,806

The accompanying notes are an integral part of these financial statements.

-6

Notes to The Financial Statements For the Year Ended December 31, 2003

(1) Description of Retirement System -

The following brief description of the provisions of the Employees' Retirement System of the County of Milwaukee ("ERS" or the "Retirement System") is provided for financial statement purposes only. Participants should refer to Section 201.24 of the General Ordinances of Milwaukee County and their respective bargaining agreement for more complete information.

The Retirement System is a single-employer plan that was created to encourage qualified personnel to enter and remain in the service of the County of Milwaukee (the "County") by providing for a system of retirement, disability and death benefits to or on behalf of its employees. By the passage of Chapter 201 of the Laws of Wisconsin for 1937, the County was mandated to create the Retirement System as a separate legal entity. It did so by the passage of Section 201.24 of the General Ordinance of Milwaukee County. The authority to manage and control the Retirement System is vested in the Pension Board. The Pension Board consists of seven members – three members appointed by the County Executive (subject to confirmation by the County Board of Supervisors), the County's Director of Human Resources and three employee members elected by the employee participants.

	As of December 31
Participants –	<u>2003</u> 2002
Retiree and beneficiaries currently receiving benefits	
and terminated employees not yet receiving benefi	its
Current employees	
Vested	이 것이 다시는 것은 것이 있는 것이 아들은 것이 있는 것이 같은 것이 것 같은 것이 것 같은 것을 것 같은 것이 없다. 것이 같이 많이 많이 있는 것이 없는 것이 없는 것이 없는 것이 없는 것이 없다.
Total participants	

Contributions -

The Retirement System is substantially noncontributory. However, participants meeting certain criteria have the option to contribute to membership accounts. In addition, the County contributes to membership accounts of most employee participants enrolled prior to 1971. Member account balances are as follows:

				<u>As of December 31</u> 2003 <u>2002</u>
Membership accoun	전망 것은 홍영 것은 것			
Participants and Voluntary savings ac		uted	••••••••••••••	.663,298 \$16,627,845 882,918 600,975

Contributions due from the County to the Retirement System consist of amounts sufficient to fund the annual normal cost and interest on and amortization of the unfunded or overfunded actuarial accrued liability. A substantial portion of the current year's contribution is paid to the Retirement System in the following year.

The County makes contributions to the Retirement System based upon actuarially determined contribution requirements, as well as additional contributions made at the discretion of the County Board. Actuarially determined contribution requirements are set during the County's budget process. The data available for the determination is based upon the prior fiscal year's demographics. The actuarially determined contribution requirements set during the budgeting process may differ from the annual required contribution (ARC) for the current period as a result of changes in the plan provisions implemented subsequent to approval of the County budget. During the year, the Retirement System accrues only those contributions that the County is statutorily required to pay. This consists of those contributions that were included in the County's current year's budget and any additional contributions that may have been committed at the discretion of the County Board. For 2003 and 2002, the County contribution recorded by the Retirement System was \$8,738,267 and (\$5,948,493) greater than or (less than) the ARC for 2003 and 2002, respectively.

Benefits -

The normal retirement benefit is a monthly pension for the life of the participant. For deputy sheriff participants with less than 30 years of service, the normal retirement age is 57. For all other participants the normal retirement age is 60, although some labor agreements require a minimum of 5 years creditable service at age 60. Active participants are also eligible to retire when their age added to their years of service equals 75. Several Union contracts require an employee to be a member prior to a stated date in order to qualify for the rule of 75. The normal retirement benefit payable to a participant whose membership began prior to

January 1, 1982, is equal to 2.5% for deputy sheriffs and elected officials, and 2% for all other participants, of the participant's three-year final average monthly salary, as defined in the Ordinance and labor agreements, multiplied by the number of years of credited service. The amount of normal retirement benefits payable for a participant whose membership began after January 1, 1982 is as follows: 2.5% for deputy sheriffs, deputy sheriff lieutenants, deputy sheriff ECPs and DA investigators hired before July 1, 1995; 2% for deputy sheriffs, deputy sheriff lieutenants, deputy sheriff ECPs and DA investigators hired after June 30, 1995; 2% for elected officials; 2% for firefighters and non-represented firefighters beginning January 1, 1999; and 1.5% for all other participants, of the participant's five-year final average monthly salary, as defined in the Ordinance and labor agreements, multiplied by the number of years of credited service. Each year after retirement, the amount of monthly benefit is increased by an amount equal to 2% of the benefit paid for the first full month of retirement. The maximum benefit, excluding any post-retirement increases, payable to a participant cannot exceed the sum of 80% of the participant's final average monthly salary.

As of January 1, 2001, certain plan changes became effective, except for represented deputy sheriffs. These changes are noted below:

• The County will pay the accrued sick allowance in full upon retirement for those participants hired prior to January 1, 1994. Previously, a member received both a cash payment from the County and pension service credit for a portion of the accrued sick allowance.

• A bonus of 7.5% per year, up to a maximum of 25%, is added to the Final Average Salary for those employees whose membership in the Employee's Retirement System began before January 1, 1982, or July 1, 1995 for a non-represented Deputy Sheriff.

• All service credit earned after January 1, 2001 will be credited with an additional .5% multiplier for those employees whose membership in the Employee's Retirement System began after December 31, 1981, or June 30, 1995 for a non-represented Deputy Sheriff. Also, for each year of pension service earned after January 1, 2001, eight (8) years of service earned prior to January 1, 2001 shall be credited with an additional .5% multiplier.

• A "back drop" payment option was established that would permit an employee to receive a lump-sum cash payment and a monthly pension benefit upon retirement. The lump-sum cash payment is the total of the monthly pension benefits, adjusted for COLA increases, that a member would be entitled to from a prior date (back drop date) to the date that the member terminates employment plus compounded interest. The back drop date must be at least one year prior to the termination date and the member must have been eligible to retire as of that date. The member will be entitled to a COLA adjusted monthly pension benefit based on the back drop date once the member terminates employment.

The following changes were made effective as of the stated dates:

• Effective March 15, 2002, the County will pay non-represented employees for the first 400 hours of accrued sick allowance and 16% of any sick allowance in excess of 400 hours. No pension service credit is added for this accrued sick allowance payout.

• Non-represented employees and elected officials hired on or after March 15, 2002 are not eligible to receive the drop back pension benefit.

• Individuals elected after March 15, 2002 are not eligible to receive the additional .5% pension benefit multiplier.

• Effective January 1, 2003, the pension benefit for employees who became members after December 31, 1981 shall be based upon a final average salary equal to the three highest consecutive years of earnings instead of the five highest consecutive years of earnings, except for represented sheriffs.

A participant who meets the requirements for an accidental or ordinary disability benefit is entitled to an amount equal to the normal retirement benefit, but not less than 60% of a participant's final average salary for accidental disability. Fifteen years of credited service is required to apply for ordinary disability.

A participant who is 55 years of age and has 15 years of credited service may elect to receive early reduced retirement benefits. The participant would be entitled to a benefit equal to the normal retirement benefit with a lifetime reduction of 5% for each year prior to the normal retirement date.

Effective January 1, 2001, a participant is vested upon attaining 5 years of creditable pension service. Most participants are immediately vested upon attaining age 60. A vested participant is eligible for a deferred pension beginning as of the member's normal retirement date.

Upon the death of an employee participant and usually after one year of service, which varies by labor agreement, a spouse with one dependent child, as defined in the Ordinance, will receive 40% of the deceased participant's salary, reduced by an amount equal to Social Security benefits payable to the spouse. An additional 10% of salary, reduced by Social Security benefits, is paid for each dependent child. The total benefit, if there are more than five eligible children, generally cannot exceed 90% of the prior salary level.

. 8 ...

The total benefit includes Social Security benefits. Upon attaining age 60, the spouse will receive 50% of the normal retirement benefit based upon service projected to age 60 of the employee participant. If there is no spouse or child, the death benefit payable to a designated beneficiary is equal to 50% of the deceased participant's final average salary, but not to exceed \$2,000. Deputy sheriffs are covered by special provisions if their death occurs as a result of an accident in actual performance of duty.

Currently, employee participants may choose between several options when retiring. The available options are:

- <u>Maximum</u> This option is a pension benefit that is payable over the life of the participant and ceases upon the participant's death;
- <u>Membership Account Refund</u> This option is an actuarially reduced pension benefit that ceases upon the death of the participant. This option, however, guarantees that the participant will receive the total balance in his/her Membership Account as of the retirement date. The Membership Account balance is reduced each month by an actuarial determined amount. Any balance remaining upon the participant's death will be paid to the participant's beneficiary. Generally, only participants hired prior to 1971 have a Membership Account and, therefore, are the only employees eligible for this option;
- <u>25%</u> This option is a reduced pension benefit that is payable over the life of the participant. Upon the
 participant's death, 25% of the pension benefit is payable over the life of a named beneficiary, if living;
- <u>50%</u> This option is a reduced pension benefit that is payable over the life of the participant. Upon the participant's death, 50% of the pension benefit is payable over the life of a named beneficiary, if living;
- <u>75%</u> This option is a reduced pension benefit that is payable over the life of the participant. Upon the participant's death, 75% of the pension benefit is payable over the life of a named beneficiary, if living;
- <u>100%</u> This option is a reduced pension benefit that is payable over the life of the participant. Upon the participant's death, 100% of the pension benefit is payable over the life of a named beneficiary, if living;
- <u>10-Year Certain</u> This option is a reduced pension benefit payable over the life of the participant but is guaranteed for a period of 10-years, in the event that the participant should die within 10 years after the retirement date.
- Board Discretion This option is at the discretion of the Pension Board and is the payment of a benefit in a form other than those set forth above provided that payments in such other form shall be the actuarial equivalent of the benefit otherwise payable. An administrative charge is assessed for each calculation performed under this option.

Benefits of \$111.1 million and \$118.1 million were paid in 2003 and 2002, respectively, including periodic pension benefit payments of \$100.1 million and \$95.0 million and dropback lump-sum pension benefit payments of \$11.0 million and \$23.1 million in 2003 and 2002, respectively.

(2) Summary of Significant Accounting Policies:

Government Accounting Standards Board (GASB) Statements No. 34, No. 37 and No. 38

Milwaukee County adopted the Government Accounting Standards Board Statement No. 34, Basic Financial Statements - and Management's Discussion and Analysis - for State and Local Governments, for the year ended December 31, 2002. GASB Statement No. 37, Basic Financial Statements - and Management's Discussion and Analysis - for State and Local Governments: Omnibus and GASB Statement No. 38, Certain Financial Statement Note Disclosures have also been implemented in the basic financial statements and accompanying notes. Implementation of GASB Statement System. The accrual basis of accounting has been applied in both the current and comparative years, including the Notes to the Basic Financial Statements and the Required Supplementary Information.

Basis of Accounting -

The accompanying financial statements are prepared using the accrual basis of accounting. Employee and employer contributions are recognized as revenues in the period in which employee services are performed and expenses are recorded when the corresponding liabilities are incurred.

Investments -

Investments, primarily stocks, bonds, certain government loans and mortgage-backed certificates, are stated at quoted fair value. Temporary cash investments are valued at cost, which approximates fair value. Investments in venture capital partnerships are valued at estimated fair value, as provided by the Retirement System's venture capital investment manager. Investment transactions are recorded on the trade date. Realized gains and losses are computed based on the average cost method.

A summary of investments at cost is as follows:

	As of December 3		
	<u>2003</u>	<u>2002</u>	
Domestic common and preferred stocks	\$ 452,414,375	\$ 451,614,650	
Corporate bonds	404,453,674	423,424,044	
International common and preferred stocks	208,755,009	210,934,409	
Federal agency and mortgage-backed certificates		92,420,471	
International fixed income	48,115,527	51,497,133	
US Government, State & Local obligations	32,033,442	28,176,550	
Real estate investment trusts	33,390,468	30,301,810	
Venture capital	24,376,514	24,518,511	
5BA loan-backed securities		117,422	
Cash and cash equivalents	<u>16,021,251</u>	37,938,775	
Total investments at cost	<u>\$1,334,832,765</u>	<u>\$1,350,943,775</u>	

Valuation of International Securities -

Securities and other assets and liabilities denominated in foreign currencies are translated into U.S. dollar amounts on the date of valuation. Purchases and sales of securities and income items denominated in foreign currencies are translated into U.S. dollar amounts on the respective dates of such transactions.

Expenses -

Administrative expenses incurred by the County related to the Retirement System are payable by the Retirement System to the County. Such expenses totaled \$1,052,422 and \$1,017,500 in 2003 and 2002, respectively.

Use of Estimates -

The preparation of financial statements in conformity with accounting principles generally accepted in the United States requires management to make estimates and assumptions that affect the reported amounts of assets and liabilities and disclosure of contingent assets and liabilities at the date of the financial statements and the reported amounts of revenues and expenses during the reporting period. Actual results could differ from those estimates.

(3) Income taxes -

The Internal Revenue Service ruled on July 23, 2001, that the Plan was in compliance with Section 401(a) of the Internal Revenue Code (IRC), and, therefore, is a tax-qualified plan. The Retirement System has been subsequently amended. Management believes that the Plan continues to be in compliance with the IRC and maintains its tax-qualified status.

(4) Contributions Required and Contributions Made -

The Retirement System's funding policy provides for periodic County contributions at actuarially determined rates that, expressed as percentages of annual covered payroll, are sufficient to accumulate sufficient assets to pay benefits when due. Payroll contribution rates are determined using the Aggregate Entry Age Normal method of funding. The Retirement System also uses the level percentage of payroll method to amortize the unfunded liability over a 20 year period. The significant actuarial assumptions used to compute the contribution requirements are the same as those used to compute the pension benefit obligation.

County contributions totaling \$33,980,592 and \$2,579,984 were recorded in 2003 and 2002, respectively. The 2003 contributions was greater than and the 2002 contributions was less than the total actuarial required contribution using the Aggregate Entry Age Normal method of funding with normal cost computed as a level percentage of pay. See the Schedule of Employer Contributions in the Required Supplementary Information. The County's contributions to the Retirement System were 14.6% and 1.1% of annual covered payroll for 2003 and 2002, respectively.

Milwaukee County agreed to issue Pension Obligation bonds in early 2004 in the amount of \$18.6 million to pay the unamortized contribution variances for 2001, 2002 and 2003. The \$18.6 million is included in the 2003 County contributions of \$33,980,592 for 2003.

The 2003 and 2002 contributions reflected in the accompanying statements were actuarially determined as of January 1, 2002 and 2001. These amounts, less the \$18.6 million payment of the unamortized contributions variances, were included in the County's 2003 and 2002 budgets. The Retirement System as of December 31, 2003 and 2002 reflected the unpaid portion of the 2003 and 2002 contributions as a contribution receivable.

10

Significant actuarial assumptions used include (a) a rate of return on the investment of present and future assets of 9.0%, compounded annually, in 2003 and 2002, (b) projected salary increases averaging 5.5% per year compounded annually, attributed to inflation, seniority and merit, and (c) post-retirement benefit increases of 2.0% per year for both 2003 and 2002.

(5) Investments -

Investment Concentrations -

The Retirement System has the following investments (other than those issued or guaranteed by the U.S. Government) that represent 5 percent or more of the plan net assets at December 31, 2003:

- The Mellon Capital Management Employee Benefit Stock Index Fund of \$99.512 million.
- The Mellon Capital Management Employee Benefit Market Completion Fund of \$96.337 million.
- The Mellon Capital Management Employee Benefit Large Cap Growth Stock Index Fund of \$87.703 million.
- The GMO International Intrinsic Value Fund III of \$85.859 million.

Cash -

The following table presents the Retirement System's total deposits as of December 31, 2003:

Schedule	of Cash
(in thousand	이 같은 것은 것을 알려요.
Carrying Value	Bank Balance
Deposits with banks	\$4,062
Money market deposits held at bank 14,521 Total Deposits \$16,063	<u>14,521</u> \$18,582
Total Deposits	<u>\$10,504</u>

The difference between the carrying values and bank balances are due to outstanding checks and deposits not yet processed by the bank.

Other Investments -

The following table presents the total investments held at December 31, 2003, categorized to give an indication of the level of risk assumed by the Retirement System. Investments not evidenced by securities are not categorized. The categories for investments are:

- 1. Insured or registered securities, or securities held by the custodian in the Retirement System's name.
- 2. Uninsured and unregistered, with the securities held by the custodian, in the Retirement System's name.
- 3. Uninsured and unregistered, with the securities held by the custodian, but not in the Retirement System's name.

The Retirement System does not hold any Category 2 or 3 investments.

The Retirement System's deposits have been categorized to give an indication of the level of custodial credit risk assumed. This risk categorization does not reflect market risk. The categories are:

- 1. Insured or collateralized with securities held by the Retirement System or by its agent in the Retirement System's name
- 2. Collateralized with securities held by the pledging financial institution's trust department or agent in the Retirement System's name
- 3. Uncollateralized or collateralized with securities held by the pledging financial institution, or its trust department or agent, but not in the Retirement System's name.

The Retirement System does not hold any Category 2 or 3 deposits.

Schedule of Investments and Deposits by Custodial Credit Risk	
	Total Fair
Investments - Category 1	<u>Value</u>
Domestic and preferred common stocks	가슴 물건에 다 나는 것 같은 것 같
Corporate bonds	
International common and preferred stocks	
Federal agency and mortgage-backed certificates	
International fixed income	
US Government Obligations	
Real estate investment trusts	42,645,333
- TOTAL,	
Investments - Not categorized	
Venture capital	
Deposits - Category 1	
Deposits	<u>\$ 16,063,243</u>

Security Lending –

The Retirement System participates in a security lending program for the lending of corporate bonds, equity and government securities to qualified brokers. Collateral received for securities loaned consists primarily of cash. Other forms of collateral are letters of credit and government agency securities. Collateral for domestic issues is set at 102% of the fair value of the securities loaned at the time of the initial transaction. If the value falls to 100% of the fair value of the securities loaned. Collateral for international securities is maintained at a level of 105% of the fair value of securities loaned at all times. The net investment income earned on collateral is divided between the custodian, as a fee for its services under the program, and the Retirement System, according to agreed-upon rates. For 2003 and 2002, the net investment income realized from security lending was \$290,059 and \$261,326, respectively.

Securities loaned and the collateral held were as follows:

	As of December 31
	<u>2003</u> 2002
Fair Value of Securities Loaned:	\$124.046.792 \$97.262.742
Fair Value of Collateral:	\$127.553.855 \$100.052.518
Percentage Collateral to Securities Loaned:	102.83% 102.87%

The collateral received from security lending transactions are recorded as assets at quoted fair value on the financial statement date. The Retirement System records an identical amount as a liability, representing the obligation of the Retirement System to return the collateral at the time the borrower of the Retirement System's securities returns those securities.

The collateral received from securities lending transactions includes cash of \$123,308,997 and \$93,820,258, U.S. Treasury securities of \$4,244,858 and \$2,147,154, and letters of credit of \$0 and \$4,085,106 for the years ended December 31, 2003 and 2002, respectively. Under the terms of the securities lending agreement, the Retirement System has the right to sell or pledge the cash collateral. Non-cash collateral in the amount of \$4,244,858 and \$6,232,260 for years ended December 31, 2003 and 2002, respectively, is controlled by the custodian and, correspondingly, is not reflected in the Statement of the Plan Net Assets Available for Plan Benefits.

(6) Financial Instruments With Off-Balance Sheet Risks -

A currency forward is a contractual agreement between two parties to pay or receive amounts of foreign currency at a future date in exchange for another currency at an agreed upon exchange rate. Forward commitments are entered into with the foreign exchange department of a bank located in a major money market. These transactions are entered into in order to hedge risks from exposure to foreign currency rate

12

fluctuations. Recognition of realized gain or loss depends on whether the currency exchange rate has moved favorably or unfavorably to the contract holder upon termination of the contract. Prior to termination of the contract, the Retirement System records the amount receivable or payable at fair value, with the unrealized gain or loss reported as a component of net appreciation in fair value.

Unrealized gains or (losses) on forward foreign exchange contracts at year-end were (\$57,618) and \$180,020 for 2003 and 2002, respectively. At year-end, the Retirement System holds forward foreign exchange contracts in the Euro-currency and Australian Dollars, primarily.

(7) Commitments and Contingencies -

The Retirement System is involved in litigation and certain other disputes arising during the normal course of operations. Management does not believe the settlement of such matters will have a material impact on the Retirement System's financial statements.

(8) OBRA 1990 Retirement System of the County of Milwaukee -

The County established the OBRA 1990 Retirement System of the County of Milwaukee (OBRA) to cover seasonal and certain temporary employees who are not enrolled in the Retirement System. Assets of the OBRA are commingled for investment purposes with the assets of the Retirement System. As the assets of the Retirement System are legally available to pay benefits of either the ERS or OBRA and all assets have been commingled, the Retirement System is considered a single plan for financial reporting purposes. Net assets identified for OBRA benefits as of December 31, 2003 and 2002, were as follows:

<u>(Unaudite</u>	<u>d)</u>
Cash	<u>2002</u> \$ -
Contributions receivable from County 279,727	274,919
Assets held by Retirement System	<u>399,213</u> \$674,132
en e	

Changes in net assets available for benefits for OBRA for the years ended December 31, 2003 and 2002, were as follows:

	<u>(Unau</u>	<u>dited)</u>	
	<u>2003</u>	<u>2002</u>	
Contributions from County	\$279,727	\$274,972	
Investment income	139,200	(43,000)	
Investment and administrative expenses	(178,462)	(141,818)	
Benefits paid	<u>(124,907)</u>	<u>(78,431)</u>	
Net increase in assets available for benefits	<u>\$115,558</u>	<u>\$ 11,723</u>	
		Constant and the second se	

As of December 31, 2003 and 2002, respectively, there were 8,685 and 8,294 participants with vested benefits in OBRA. The actuarial accrued liability of OBRA at December 31, 2003 and 2002, was \$2,535,291 and \$2,049,981, respectively, leaving net assets available less than the actuarial accrued liability of (\$1,745,601) and (\$1,375,849), respectively. These amounts are not reflected in the required supplementary information tables that follow the notes to the financial statements.

Required Supplementary Information

Actuarial valuation date	Actuarial value of assets (a)	Actuarial accrued liability- AAL (b)	Funded ratio (a/b)	(Overfunded) Unfunded AAL- UAAL (b-a)	Covered payroll (c)	UAAL as percentag of covere payroll ((b-a)/c)
1/1/04	1,446,726	1,707,999	84.7%	261,273	233,478	111.9%
1/1/03	1,446,860	1,542,045	93.8%	95,185	234,679	40.6%
1/1/02	1,620,157	1,492,072	108.6%	(128,085)*	238,387	(53.7%)*
1/1/01	1,670,601	1,499,261	111.4%	(171,340)*	238,195	(71.9%)*
1/1/00	1,622,710	1,336,573	121.4%	(286,137)*	230,324	(124.2%)*
1/1/99	1,562,824	1,211,563	129.0%	(351,261)*	215,091	(163,3%)*

Analysis of the dollar amounts of plan net assets, actuarial accrued liability, and unfunded (overfunded) actuarial accrued liability in isolation can be misleading. Expressing plan net assets as a percentage of the actuarial accrued liability provides one indication of the Retirement System's funding status on a going-concern basis. Analysis of this percentage over time indicates whether the system is becoming financially stronger or weaker. Generally, the greater this percentage, the stronger the Retirement System. Trends in the unfunded actuarial accrued liability and annual covered payroll are both affected by inflation. Expressing the unfunded actuarial accrued liability as a percentage of annual covered payroll approximately adjusts for the effects of inflation and aids the analysis of the Retirement System's progress in accumulating sufficient assets to pay benefits when due. Generally, the smaller this percentage, or the larger the percentage, if negative, the stronger the Retirement System.

Schedule of Employe	r Contributions for the Year I	Ended December 31,	
Fiscal <u>Year</u>	Annual Required Contribution (ARC)	Percentage <u>Contributed</u>	
2003	25,242,325	134.6%	
2002	8,528,477	30.3%	
2001	8,586,443	30.8%	
2000	629,279	100.0%	
1999	2,756,636	100.0%	
1998	10,816,807	100.0%	

Notes to Required Supplementary Information

(1) Description -

The historical trend information is presented as required supplementary information. This information is intended to help users assess the Retirement System's funding status on a going-concern basis, assess progress made in accumulating assets to pay benefits when due, and make comparisons with other public employee retirement systems.

(2) Actuarial Assumptions and Methods -

The information presented in the required supplementary schedules was determined as part of the actuarial valuations as of January 1, 2004, for the plan year ending December 31, 2003. The actuarial valuations consider the changes effective January 1, 2004. Additional information as of the latest actuarial valuation follows:

Valuation date Actuarial Cost Method Amortization Method Remaining amortization period Asset valuation method 1/1/04Aggregate Entry Age NormalLevel percent of payroll, open33 years5-year smoothing of difference between totalexpected return versus actual return

Actuarial Assumptions: Investment rate of return Projected salary increases Mortality

8.5% 5.5% RP 2000 Mortality Table

(3) Significant Factors Affecting Trends in Actuarial Information -

2004 Changes in Plan Provisions or Actuarial Assumptions Since Prior Year -

• Decrease in discount rate to 8.5%.

• The amortization period for plan amendments, assumption changes and actuarial experience was changed from 20 years to 30 years. Future plan and assumption changes, as well as, actuarial gains and losses will be amortized over 30 years from the date established.

2003 Changes in Plan Provisions or Actuarial Assumptions Since Prior Year -

• Beginning January 1, 2003, the pension benefit is based upon a final average salary equal to the three highest consecutive years of earnings for employees who became members of the Retirement System after December 31, 1981, except for represented deputy sheriff members.

• Assumption that 50 percent of eligible retirees will elect to receive both a backdrop payment option of 4 years and a monthly pension benefit upon retirement.

2002 Changes in Plan Provisions or Actuarial Assumptions Since Prior Year -

- Increase in annual compensation limit to \$200,000.
- Increase in maximum annual benefit limit to \$160,000.
- Increase in discount rate to 9.0%.

• For purposes of computing the ARC by the County, the unfunded actuarial accrued liability of \$(128,085,000) will be reamortized over a 20-year period ending December, 2020. The unfunded actuarial liability, as of January 1, 1996, was being amortized over a 40-year period ending December, 2035. Plan and assumption changes, as well as, actuarial gains and losses since January 1, 1996, were also being amortized through December, 2035. Effective January 1, 2002, future plan and assumption changes, as well as, actuarial gains and losses will be amortized over 20 years.

2001 Changes in Plan Provisions or Actuarial Assumptions Since Prior Year -

• Increase in maximum annual benefit limit to \$140,000.

• Except for represented deputy sheriff members, vesting was changed from ten years to five years for those hired after December 31, 1981.

• Except for represented deputy sheriff members, the accrued sick allowance will be paid in full by the County of Milwaukee upon retirement for those hired prior to January 1, 1994. Previously, a member received both a cash payment and pension service credit for a portion of the accrued sick allowance.

• Except for represented deputy sheriff members, those employees whose membership in the Employees' Retirement System began before January 1, 1982, or for a nonrepresented Deputy Sheriff, July 1, 1995, will receive a bonus added to their final average salary of 7.5% for each year of service credit earned after January 1, 2001 up to a maximum bonus of 25% of final average salary.

• Except for represented deputy sheriff members, those employees whose membership in the Employees' Retirement System began after December 31, 1981, or for a nonrepresented Deputy Sheriff, June 30, 1995, will have all service credited after January 1, 2001 with a 2% multiplier. Also, for each year of pension service earned after January 1, 2001, eight (8) years of service earned prior to January 1, 2001 will be credited with an additional .5% multiplier.

• Except for represented deputy sheriff members, a "back drop" payment option was established that will permit an employee to receive a lump-sum cash payment and a monthly pension benefit upon retirement. The lump-sum cash payment is the total of the monthly pension benefits, adjusted for COLA increases, that a member will be entitled to from a prior date (back drop date) to the date that the member terminates employment plus interest compounded monthly. The back drop date must be at least one year prior to the termination date and the member must be eligible to retire as of that date. The member will be entitled to a COLA adjusted monthly pension benefit as if the member had retired on the back drop date.

• Assumption that 25 percent of eligible retirees will elect to receive both a backdrop payment option of 3 years and a monthly pension benefit upon retirement.

2000 Changes in Plan Provisions or Actuarial Assumptions Since Prior Year -

- Increase in annual compensation limit to \$170,000.
- Increase in maximum annual benefit limit to \$135,000.
- Formula increased for Firefighters, DA Investigators and Nonrepresented Deputy Sheriffs.
- Revised mortality assumptions.

1999 Changes in Plan Provisions or Actuarial Assumptions Since Prior Year -

• Salary Scale and Retirement Rates Assumptions were changed.

1998 Changes in Plan Provisions or Actuarial Assumptions Since Prior Year -

- Military Service Credit was extended to pre-1985 Retiree.
- Increased maximum annual benefit limit to \$130,000.

TEN-YEAR HISTORICAL TREND INFORMATION REVENUES BY SOURCE AND EXPENSES BY TYPE (Unaudited)

Fiscal <u>Year</u>	Participant <u>Contributions</u>	County <u>Contributions*</u>	Investment Income (Loss)**	<u>Total</u>
2003	\$704,758	\$33,980,592	\$292,669,096	\$327,354,446
2002	436,682	2,579,984	(78,508,968)	(75,492,302)
2001	265,567	2,646,523	(28,309,035)	(25,396,945)
2000	180,729	629,279	(14,726,721)	(13,916,713)
1999	140,834	2,756,636	243,675,430	246,572,900
1998	156,915	10,816,807	120,415,049	131,388,771
1997	130,253	12,942,084	256,829,536	269,901,873
1996	176,722	18,442,468	161,746,888	180,366,078
1995	314,544	20,309,361	275,737,913	296,361,818
1994	156,986	17,681,251	(22,637,446)	(4,799,209)

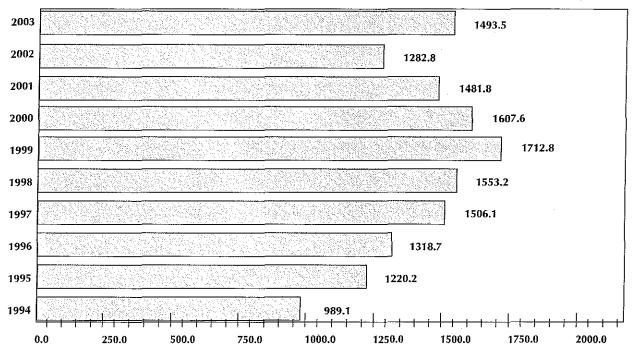
	Expenses by Type							
Fiscal <u>Year</u>	Benefits***	Investment and Administrative <u>Expenses</u>	Withdrawals	Total				
2003	\$111,109,514	\$5,662,380	\$12,999	\$116,784,893				
2002	118,078,160	5,301,678	30,230	123,410,068				
2001	94,842,239	5,389,064	233,732	100,465,035				
2000	85,664,789	5,320,195	257,600	91,242,584				
1999	82,022,948	4,966,393	16,866	87,006,207				
1998	79,261,523	4,913,214	50,504	84,225,241				
1 9 97	77,831,307	4,651,792	53,967	82,537,066				
1996	76,921,047	4,605,169	115,956	81,642,172				
1995	61,333,535	3,825,400	123,464	65,282,399				
1994	54,936,274	3,177,094	117,904	58,231,272				

*Contributions were made based upon actuarially determined contribution requirements, as well as additional contributions made at the discretion of the County Board.

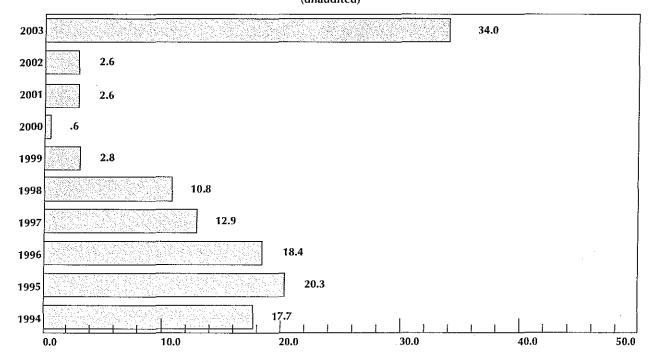
** Includes interest and dividends, net appreciation (depreciation) of fair value, net security lending income, and other income.

*** Included in the benefits for years 2003 and 2002 are drop-back lump-sum payments in the amount of \$11.0 million and \$23.1 million, respectively.

NET FUND ASSETS FAIR VALUES 2003-1994 (in millions of dollars) (unaudited)



ACTUAL COUNTY CONTRIBUTIONS (in millions of dollars) (unaudited)



18

ACTIVE MEMBERSHIP STATISTICS (Unaudited)	
	<u>2003</u>
Members as of January 1	7,169*
Changes During the Year:	
New enrollments	332
Transferred to nonvested inactive	(204)
Retirements	(290)
Withdrawals	(11)
Deaths in active service	(15)
Members as of December 31	6,981*
*This total includes vested inactive members.	

,

			<u> </u>	Retir	ements Gra	inted			Survivors	
	Maxi- mum Pension	Refund	100%	75%	Option 50%	25%	10-yr.	Other	& Benefi- ciaries	Total
January 1, 2003 Changes During the Year:	2,443	860	1,031	62	1,225	124	51	29	853	6,678
Retirements Pensioner deaths	143 (111)	5 (60)	52 (34)	20	32 (48)	27	10 <u>(1)</u>	1	0 (16)	290 (270)
December 31, 2003	2,475	805	1,049	82	1,209	151	60	30	837	6,698

19

CONSULTANTS

as of December 31, 2003

Legal Advisors:

Milwaukee County Corporation Counsel William Domina

Reinhart, Boerner, Van Deuren, Norris & Rieselbach, S.C. *Milwaukee, Wisconsin*

Foley & Lardner Milwaukee, Wisconsin

Actuary:

William M. Mercer, Inc. Milwaukee, Wisconsin

Disbursing Agent:

County Treasurer

Custodian/Securities Agent:

Mellon Trust Boston, Massachusetts

Medical Board:

Medical Associates

Investment Consultant:

William M. Mercer Investment Consulting, Inc. Chicago, Illinois

Cash Management Manager:

Mellon Trust Boston, Massachusetts

Standish Mellon Asset Management Woburn, Massachusetts

Venture Capital Investment Managers:

Adams Street Partners, Inc. Chicago, Illinois

Progress Investment Management Co. San Francisco, California

Real Estate Investment Trusts Manager:

CRA Real Estate Securities Radnor, Pennsylvania

Equity Investment Managers:

Ariel Capital Management Group, Inc. Chicago, Illinois

> Artisan Partners Milwaukee, Wisconsin

Boston Partners Asset Management, Inc. Boston, Massachusetts

> Mellon Capital Management Pittsburgh, Pennsylvania

US Bancorp Piper Jaffray Asset Management Minneapolis, Minnesota

Westfield Capital Management Co., Inc. Boston, Massachusetts

Fixed Income Investment Managers:

Loomis, Sayles & Company, Inc. Boston, Massachusetts

Mellon Capital Management Pittsburgh, Pennsylvania

Miller & Schroeder Small Business Capital Corp. Milwaukee, Wisconsin

NCM Capital Management Group, Inc. Durham, North Carolina

> Stein Roe & Farnham Chicago, Illinois

Strong Capital Management Milwaukee, Wisconsin

International Investment Managers:

Capital Guardian Trust Company Brea, California

Granthum, Mayo, Van Otterloo & Co. Boston, Massachusetts